

# VIETNAM COAL POTENTIAL AND DEVELOPMENT ORIENTATION

Dr. Nguyen Binh
VIETNAM MINING SCIENCE & TECHNOLOGY ASSOCIATION
Tokyo, March 20, 2015



#### **Contents**

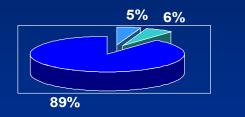
- "Coal resource potential
- "Coal quality, production and export
- "Coal demand and supply forecast
- "Solutions to ensure security of coal supply
- "Conclusions




#### Vietnam Coal Resource Potential

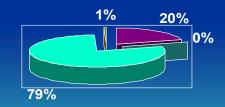
- Total coal resources in Viet Nam: 49.8 billion tons
- In Quang Ninh coalfield: 8.7 billion tons (anthracite);
- In Red River Delta coal basin: about 39.4 billion tons (subbituminous).
- Some fat coal deposits in the North and peat in Mekong river delta.

#### **Categories of Resources**





Types of Coal





### Specification of anthracite coal for export



Grade	Size (mm)	Moisture %	Ash %	Volatile matter %	Sulphur %	Calorific value Kcal/kg	Fixed carbon
Mixed	20-100	5	10 max	7	0.65	7,350 min	83
3	35-50	4	3-5	7	0.65	8,000-8,200	88
4	15-35	5	4-6	7	0.65	7,900-8,200	87
5	6-18	5	5-7	7	0.65	7,900-8,100	86
6	0-15	8	6-8	6-8	0.65	7,800-8,000	84
7	0-15	8	8-10	6-8	0.65	7,600-7,800	82
8	0-15	8	10-15	6-8	0.65	7,200-7,600	78
9	0-15	8	15-22	6-8	0.65	6,500-7,200	70
10	0-15	8	22-32	6-8	0.65	5,500-6,500	65
11	0-15	8	32-43	6-8	0.65	4,600-5,500	52 <sub>4</sub>

### Coal production from 2007÷2015



Iterms	Unit	2007	2008	2009	2010	2011	2012	2013	2014	<b>2015</b> (Est)
Raw coal	MT	45	45	46	47	48	44	43	37	41
O/P	MT	27	25	26	27	26	22	21	17	18
U/G	MT	16	18	18	20	21	21	22	20	22
Others	MT	2.39	1.84	2.02	0.50	0.71	0.51	0.65	0.50	1.00
Ratio of O/U	%	59	57	56	57	54	51	48	46	43
Overburde n removal	Mm3	211	216	209	229	274	233	212	174	185
Stripping ratio	m <sup>3</sup> /T	8	9	8	8	11	10	10	11	11
Tunnel drifting	$10^3 M$	275	281	319	349	383	350	343	270	280
Export	MT	25	17	24	19	17	15	12	6	3

5



### **Energy demand forecast, Ktoe**

Year	2000	2010	2020	2030	2040	2050
Industry	4,363	12,430	26,329	45,077	71,149	107,988
	4,303	13,343	29,915	50,480	79,747	121,010
Agriculture	815	1,217	1,763	2,316	3,071	3,830
	010	1,228	1,774	2,365	3,148	3,947
Transport	4,337	9,529	17,708	27,188	38,791	52,073
	4,337	9,891	18,975	29,226	42,107	57,067
Household	1,766	4,407	8,867	12,619	17,604	24,138
	1,700	4,606	9,500	13,799	19,313	26,594
Service	896	2,337	4,733	7,835	12,156	17,935
	090	2,438	5,133	8,547	13,394	19,964
Total	10 177	29,920	59,220	95,035	142,771	205,964
7773	12,177	32,506	65,296	104,419	157,710	228,580





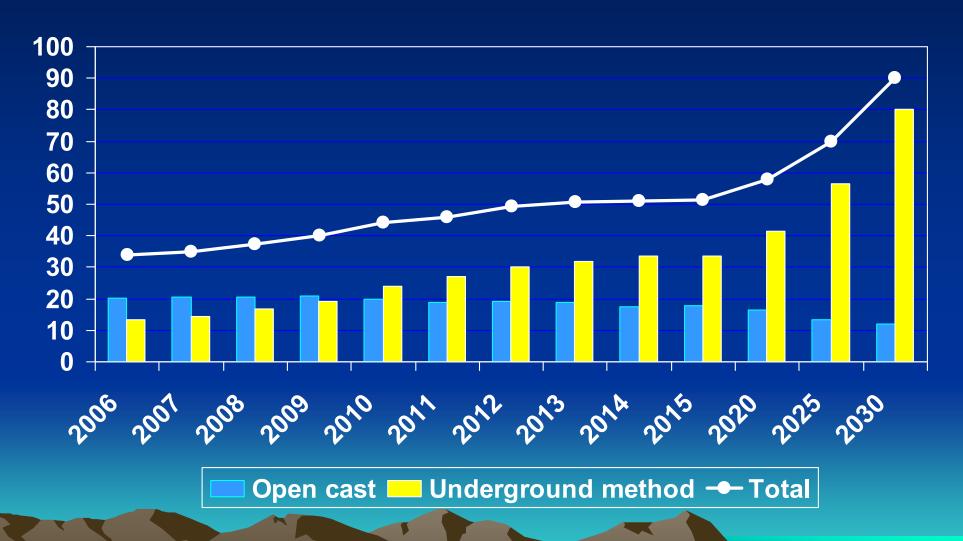
Year	2000	2010	2020	2030	2040	2050
Coal	3,223	6,802	12,857	23,468	38,532	60,005
		7,372	15,058	26,816	43,909	68,139
Electricity	1,927	6,922	15,390	23,231	33,975	49,045
	1,927	7,251	16,940	25,763	37,975	55,282
Oil product	7,009	14,467	26,893	41,439	59,256	79,793
	7,009	15,139	29,107	44,826	64,473	87,409
Gas	18	1,350	2,700	3,874	5,537	7,940
		1,350	2,700	3,791	5,378	7,649
New and		379	1,380	2,970	5,472	9,181
Renewable		394	1,492	3,223	5,976	10,101
Total	12,177	29,920	59,222	95,035	142,771	205,964
TY	12,177	31,506	65,296	104,419	157,710	228,580

Source: EVN

### Coal supply forecast, Mt



(Base scenario)

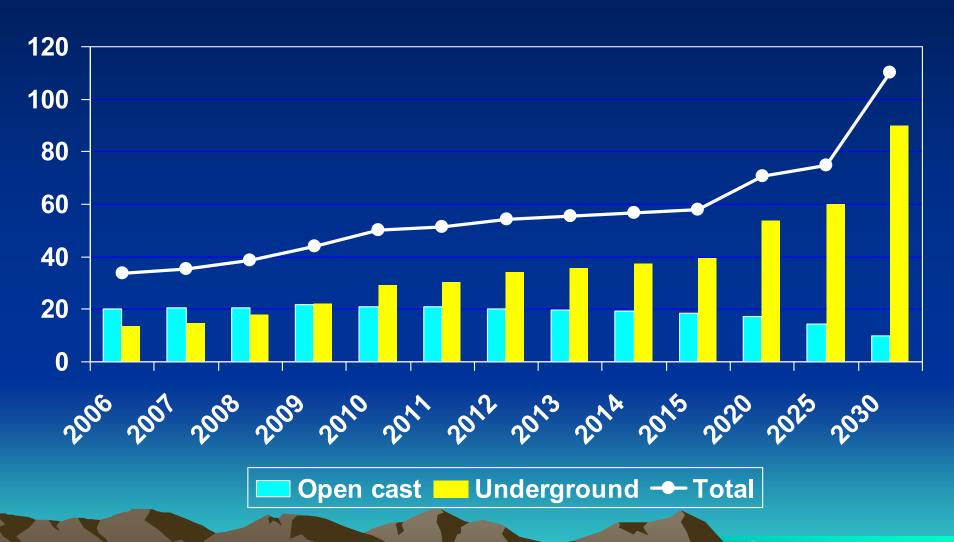


Source: Vinacomin

#### Coal supply forecast, Mt

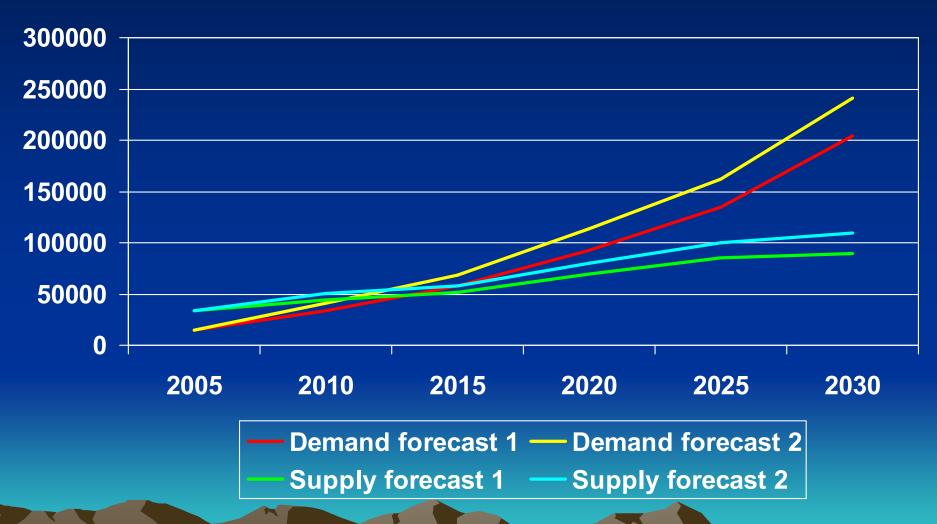


(High scenario)



# Coal demand and supply forecast (Kt)

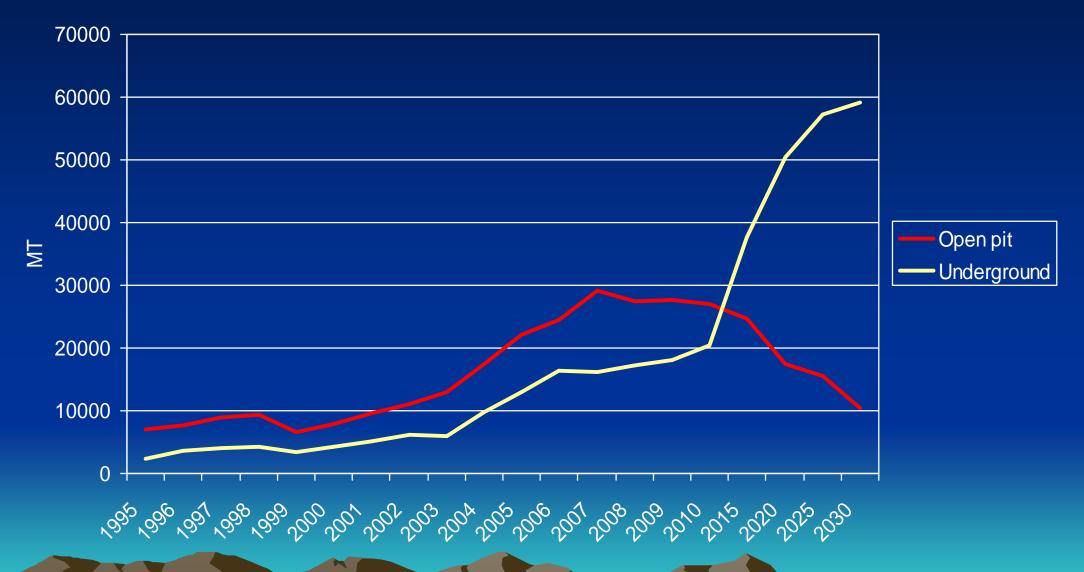




Source: Vinacomin

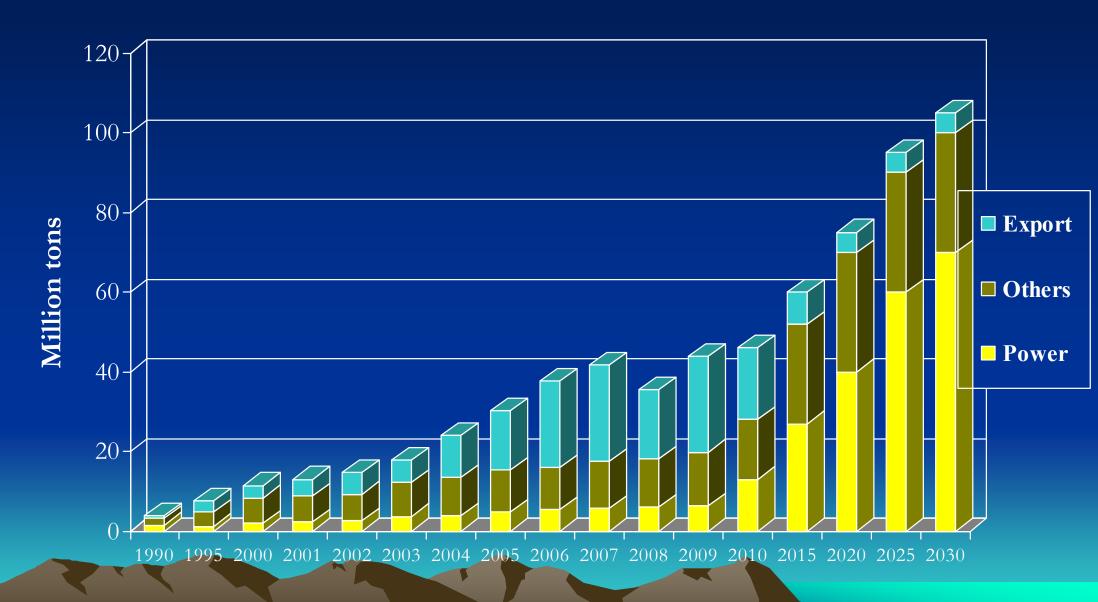
# Coal production by underground and open pit technology





#### Coal for Power, Export and others





### Solutions to Ensure Security of Coal Supply




- É In period of 2011 ó 2030: 19 mines with capacity 11 MT/y mines to be closed.
- É To 2025-2027: 19 new mines with capacity 51 MT/year to be constructed.
- É 25 mines with total capacity 50 MT/year to be maintained and upgraded.
- É Until 2015: constructing 6 washing plants (40MT/year): Khecham (15 MT/year); Mongduong (2 MT/year); Lepmy (6 MT/year); Halam (10 MT/year); Vangdanh 2 (3,5 MT/year); Khethan 1 (4 MT/year). Between 2016-2025: constructing washing plant Khethan 2 or Baodai (6 MT/year); Dongtrieu-Phalai (6 MT/year)with 4 coal mines in the area.

## Solutions to Ensure Security of Coal Supply



- É To enhance geological exploration in deep, new mining areas and in the Red River Delta coal basin.
- É To increase the capacity of existing mines Invest & Construct new underground coal mines;
- É To enhance applying mechanization in underground coal mines;









- É To plan and to invest in infrastructure in mining area like centralization of washing plants with modern processing lines, transport system and loading port.
- É To select suitable technology like coal gasification and conventional mining method in Red River Delta coal basin





### Solutions to Ensure Security of Coal Supply



- É To strengthen cooperation in the region, construct a coal terminal in the South
- É To co-invest with foreign coal producers to import coal;
- É To cooperate in development of human resources for mining activities.





#### Conclusions



- É Coal demand of Viet Nam increases highly, while technology, infrastructure and management skills are limited;
- É To meet the coal demand for the country in the future, coal sector has to implement large projects like exploration & exploitation of anthracite in Quang Ninh, sub-bituminous coal in Red River Delta basin and infrastructure projects;
- É To cooperate with organizations and institutions worldwide to develop coal industry in a sustainable manner, friendly to environment, with safety, making contribution to the economy development and stability in the region.
- É To establish national commission for importing coal, supporting law and policy to mobilize investment fund from domestic and foreign capital markets for investing in development of coal mines in the country and abroad, importing coal for domestic uses.





### Thank you for attention!