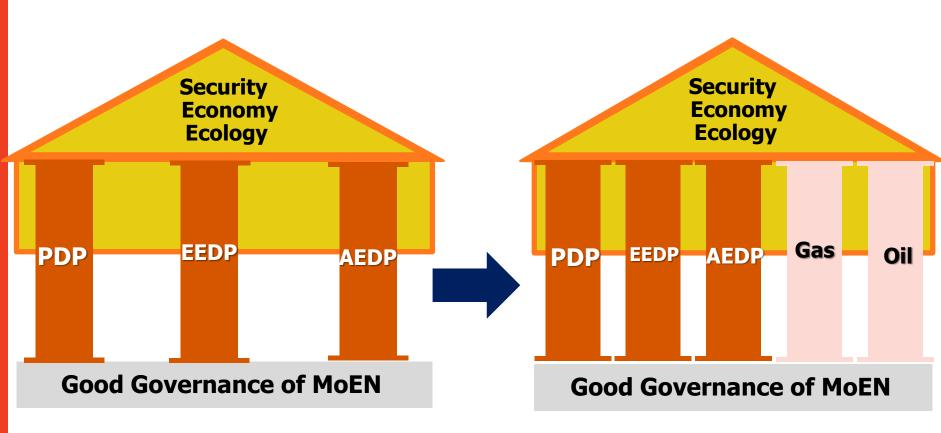


# Overview of Thailand Integrated Energy Blueprint

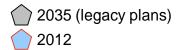
Dr. Twarath Sutabutr,
Deputy Permanent Secretary
Ministry of Energy, Thailand
10<sup>th</sup> – 11<sup>th</sup> June 2015

- TIEB: Thailand's Energy Sector and its challenges
- Enhancing competitiveness along the 5 dimensions
- Bold moves to change the landscape of energy sector
- 5 master plans as the pillars of energy development

#### **Thailand Integrated Energy Blueprint**



#### Assessment of Thailand's current energy status and evolution trajectory relative to international benchmarks



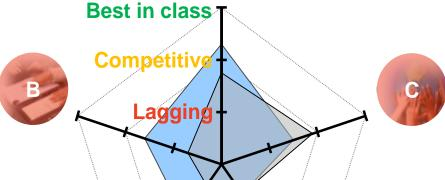


**Supply security** 

Depleting resources and increasing LNG and oil imports

#### **Cost competitiveness**

Increasing gas imports and reducing domestic supply



#### **Environment and** energy efficiency

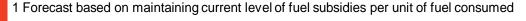
GDP grows at a slower rate than the emissions

#### **Energy support** sustainability

Subsidies projected to increase over time under current policies<sup>1</sup>

#### Socio-economic support for the needed

Energy subsidies ineffective at targeting the poor





- TIEB: Thailand's Energy Sector and its challenges
- Enhancing competitiveness along the 5 dimensions
- Bold moves to change the landscape of energy sector
- 5 master plans as the pillars of energy development

# Thailand's opportunities in light of emerging technology, market conditions and resource base

#### Thailand resource base

- Biomass/biofuels: Abundant agricultural feedstock
- Solar PV: Good irradiation
- Hydropower, Oil & Gas: Proximity to countries with untapped resources (Laos, Myanmar, Cambodia)

#### **Technology**

- Renewable power: Rapidly declining cost of solar
- Biofuels: Prospects of 2<sup>nd</sup>/3<sup>rd</sup> generation biofuels
- Coal power: High efficiency, low emissions clean coal technology now on-stream
- Oil & Gas: Breakthroughs in extraction and recovery



#### **Market conditions**

- Oil price decline and growing momentum for subsidy reform across ASEAN
- AEC integration: catalyst for cross-country projects and infrastructure interconnections



- TIEB: Thailand's Energy Sector and its challenges
- Enhancing competitiveness along the 5 dimensions
- Bold moves to change the landscape of energy sector
- 5 master plans as the pillars of energy development

#### Plans need to include "bold moves" to shape Thailand outcomes

# **Energy Efficiency**



#### Description

- Remove subsidies to convey market price signal
- Accelerate EE execution via benchmarking, accountability and enforcement

#### Achieve 30% energy intensity reduction (vs.

**Impact** 

0.5% p.a. increase over last 10 years)

Conventional power (PDP)



- Rebalance power mix with clean coal technology deployment for half of all new thermal plants
- Reach 30% coal in power mix vs. 20% today
- 20% clean coal vs. only normal coal today

Renewables (AEDP)



- Three pronged approach for cost effective scale up of renewables:
  - Drive: Biomass and waste
  - Pace: Solar
  - Monitor: Wind

Achieve cost < LNG parity for 20% RES share in power mix (vs. ~8% today)

Biofuels (AEDP)



- Improve yield to limit imports and benefit rural community
- ~20% substitution in transport (vs. 4% today)
- Up to THB 50 Bln/y GDP impact

Oil & Gas



- Counter production decline with E&P activity stimulus policies ("Reimagine Gulf of Thailand")
- Limit domestic gas decline rate at ~2-5% p.a. (vs. -11% BAU)

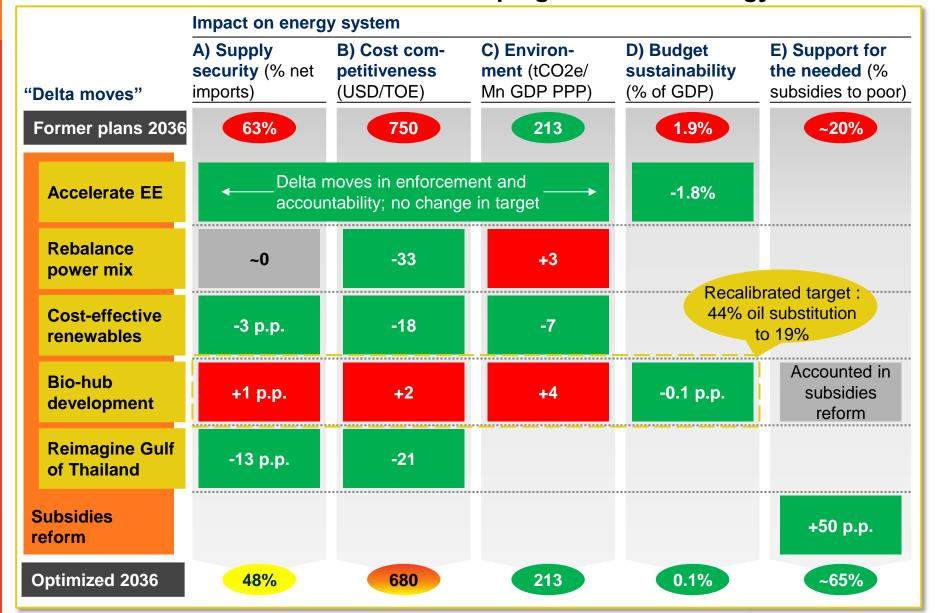
**Economics** 



- Channel subsidies directly to target segments in need
- Unleash THB ~380B for productive use

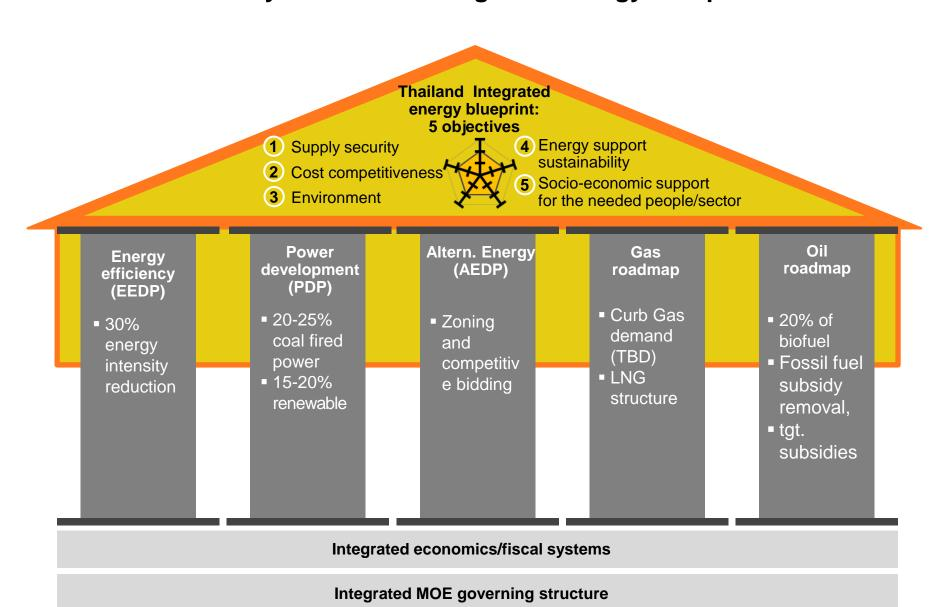


#### Each "bold move" will contribute to shaping Thailand's energy outcomes

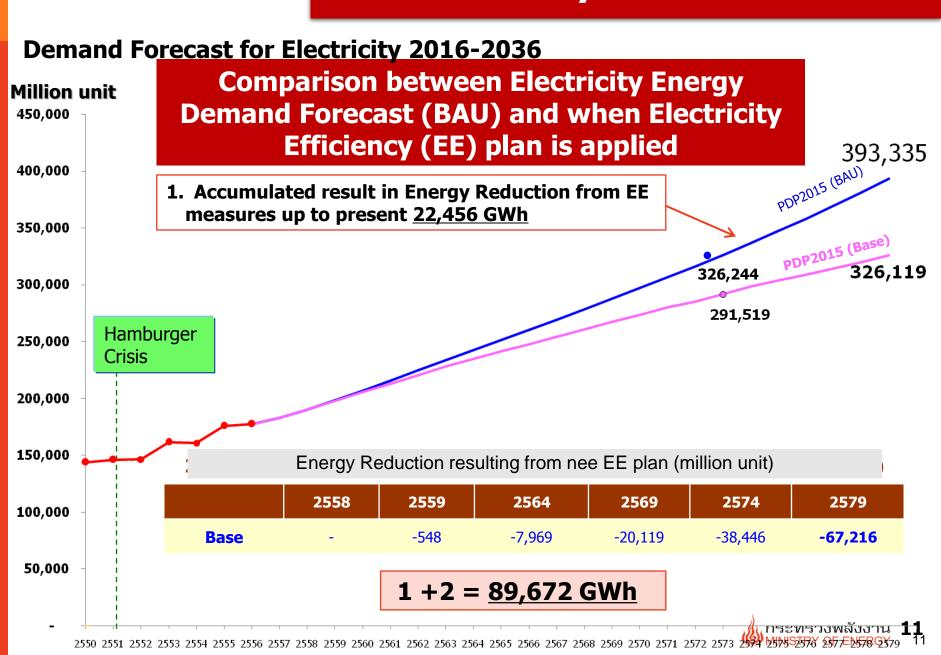


- TIEB: Thailand's Energy Sector and its challenges
- Enhancing competitiveness along the 5 dimensions
- Bold moves to change the landscape of energy sector
- 5 master plans as the pillars of energy development

#### **Summary of Thailand Integrated Energy Blueprint**



กระทรวงพลังงาน MINISTRY OF ENERGY



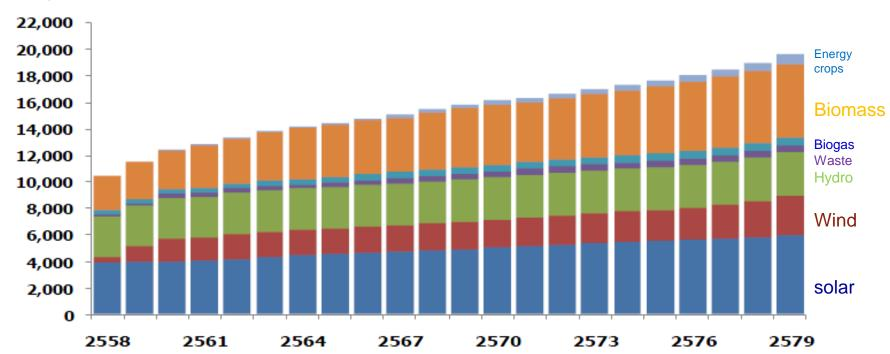
## **Estimated fuel mix (percentage)**

	PDP2010 Rev.3			
Fuel type	September 2014	2026	2036	2030
Purchasing from neighbouring countries	7	10-15	15 – 20	10
Clean coal and lignite	20	20-25	20 – 25	19
Renewable Energy	8	10-20	15 – 20	8
Natural Gas	64	45-50	30 – 40	58
Nuclear	-	-	0 – 5	5
Diesel/ Fuel Oil	1	-	-	-
Total	100	100	100	100

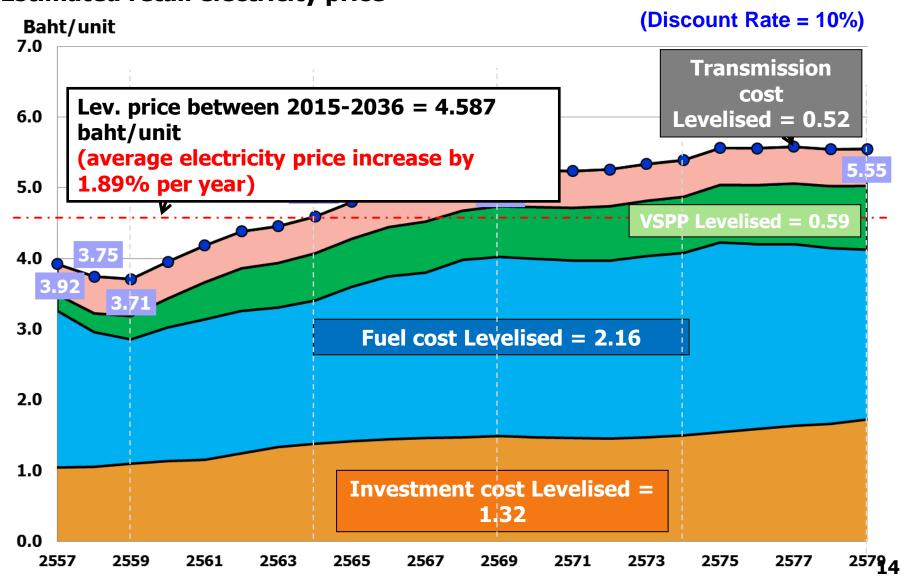
#### **Target of Alternative Energy Development Plan (AEDP)**

Туре	Waste	Biomass Biogas		Hydro	Wind	Solar	Energy crops Total	
Installed capacity 2014	48	2,199	226	3,016	220	1,570	-	<u>7,279</u>
Installed capacity 2036	501	5,570	600	3,282	3,002	6,000	680	19,635

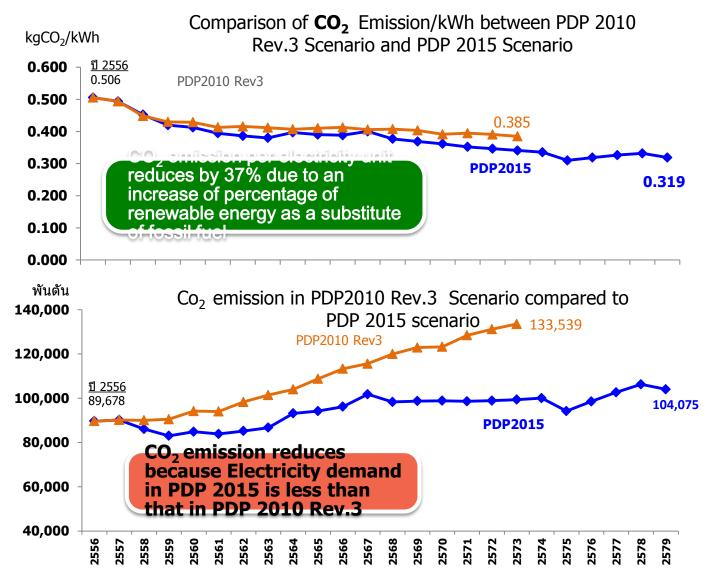
#### Megawatt



#### **Estimated retail electricity price**



#### CO<sub>2</sub> Emission



# Incorporating "bold moves" will make Thailand internationally competitive along the five energy dimensions

#### **Outcome of plans**

#### Oil & Gas

■ Domestic gas @ ~2% decline rate i.e. 2.2 bcf/d in 2036

#### **EEDP**

- 30% energy intensity reduction
- Fossil fuel subsidy removal, tgt. subsidies

#### **PDP**

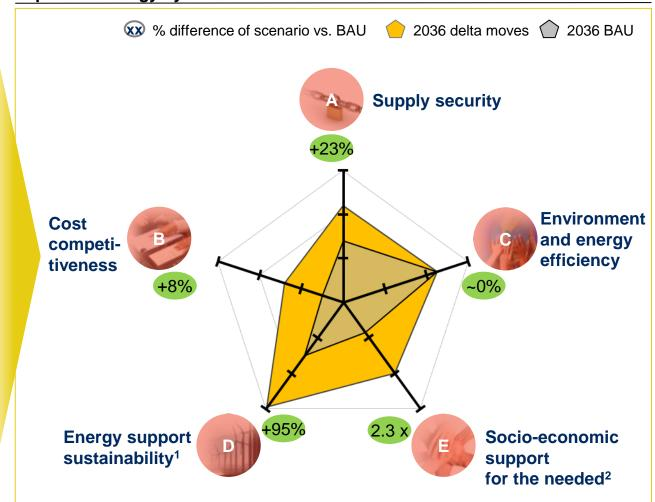
(conventional power)

■ 30% coal fired power

#### **AEDP**

- 20% RES generation
- 19% oil demand met by biofuels @ cost parity

#### Impact on energy system



1 Assuming fossil fuel subsidies are removed, but renewables are still subsidised; estimates based on Brazil case study 2 Assuming similar average success rate as other targeted subsidy schemes such as Bolsa Familia in Brazil





# Thank you

