


LNG Producer-Consumer Conference 2016

Session 6: LNG Price Assessments – towards Global LNG Market Development

Lily Chia Head of Oil, Power & Gas, Derivatives Tokyo . 24 Nov 2016

Singapore Exchange



Building On Singapore's Commodity Trading Hub



A participant network

- // 60-80% of world's top oil and gas, steel and metals, mining and agricultural commodities companies operating within a neutral jurisdiction
- // "The extensive network allows us to capture more market intelligence and optionality" — Asian oil marketer



Human capital pool

#1 in Asia for quality of life
"A trading business is all about
traders. To retain them you
need the "soft" factors;
culture, lifestyle and quality
of living" — Asian oil marketer
Culturally adaptive workforce

fluent in important business

languages English and Mandarin

\$

Financial and trading infrastructure

|// #2 banking sector in the world with deep regional knowledge and dedicated commodity teams |// "There's a concentration of service providers ... they are knowledgeable about the commodity and the local market" - Asian softs trader

SINGAPORE COMMODITY TRADING HUB KEY ATTRIBUTES



Legal, regulatory and tax framework

- // #4 globally for contract arbitation // "Singapore has a competitive edge with its stability"
- Asian metals trader

framework"

- // #1 in Asia for anti-corruption
 // "Singapore has a robust
 and transparent institutional
- Major bulks producer



General business environment



Physical flows and infrastructure

- // 10 million m³ of independent oil storage - the largest amount in Asia
- // "Physical infrastructure is important. We can break bulk in Singapore"
- Asian natural gas producer
 8 of 46 LME warehouses in Asia

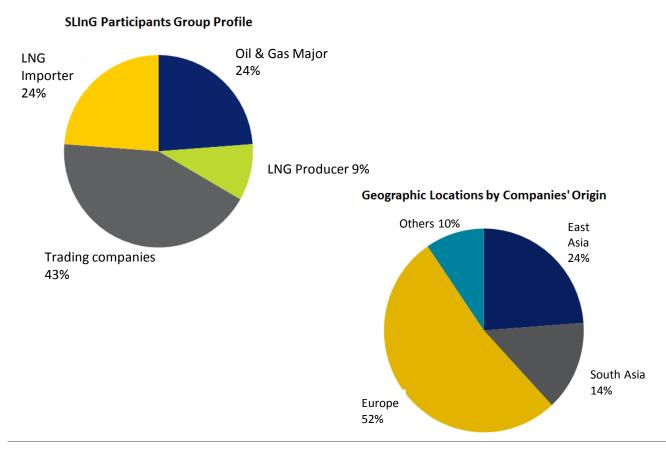
- Singapore is well-placed as a neutral (neither a major consumer or producer) location for:-
 - Physical procurement
 - Physical and derivatives trading
 - " Price discovery
- Level of success as an Asian hub in freight, oil, metals and bulk commodities – with LNG fast emerging.
- SGX is home to rubber, iron ore and freight derivatives; spot and forward price discovery.

Source: IE Singapore - Commodity Trading Hubs; Singapore's Role and Proposition



Development Of Sling

"Sling" (SGX LNG Index Group) is a series of spot indices for Asian LNG developed by SGX and its subsidiary the EMC. It is the **calculated average** of expert assessments, excluding top/bottom 15% outliers, contributed by a **balanced portfolio** of producers, consumers and trading companies, who are active in the physical LNG market.



- Singapore Sling started in 2014.
- Participants = 24 companies.
- " Subscribers = >100 companies.
- Swaps/futures = 25,000mmBTU traded and cleared (from Jan 2016).
- North Asia Sling was launched19 Sep 2016 to serve the NorthAsian market.



Key Differentiation Of Sling

1. Exchange Platform – total solution

- " Benchmark Administrator, not a PRA.
- Market-wide distribution on a trusted and regulated platform (EMC and SGX).
- " Potential for continuous intra-day pricing (e.g., NEMS).
- " Ability to hedge using swaps/futures.

2. Methodology – transparent and consistent

- No editorial discretion, the Panelists hold the key to the value of index.
- Risk of "manipulation" is minimized with each Panelist holding only one data point so no one (big) Panelist or transaction can move the price.
- Panelists are a consistent group of >20.
- Panelists respect the IOSCO hierarchy of data <u>transactions</u>; <u>bid/offers</u>; <u>related market prices</u>; <u>expert opinion</u>.
- Panelists abide by Code of Conduct which is aligned with IOSCO principles for financial benchmarks.



Dear Subscribers,

Please find below the Sling Index values on 07 Nov 2016

Singapore (US\$/mmBtu)		North Asia (US\$/mmBtu)					
Latest Index	Value	+/-	% +/-	Latest Index	Value	+/-	% +/-
Index (December)	6.854	+0.114	(+1.7%)	Index (December)	7.183	+0.166	(+2.4%)
H1 Dec	6.835	+0.122	(+1.8%)	H1 Dec	7.175	+0.182	(+2.6%)
H2 Dec	6.873	+0.105	(+1.6%)	H2 Dec	7.190	+0.150	(+2.1%)
H1 Jan	6.923	+0.059	(+0.9%)	H1 Jan	7.247	+0.154	(+2.2%)
H2 Jan	6.945	-0.105	(-1.5%)	H2 Jan	7.252	+0.015	(+0.2%)

Index Month-to- Date	Value	+/-	% +/-	Index Month-to- Date	Value	+/-	% +/-
Dec MTD (m/m)	6.522	+0.831	(+14.6%)	Dec MTD (m/m)	6.822	+0.845	(+14.14%)

Note: +/- against average of the previous month

"Sling" is an index series for LNG developed by SGX and its subsidiary EMC

Subscribers can view the publication (which includes access to the full price archive) online at the following URL https://www.emcsg.com/securearea/SlingPublication.

For more information, please visit www.emcsg.com/Sling. For any queries and comments kindly email us at Inginde:

Kind regards, The Sling Team

SGX LNG Index Group

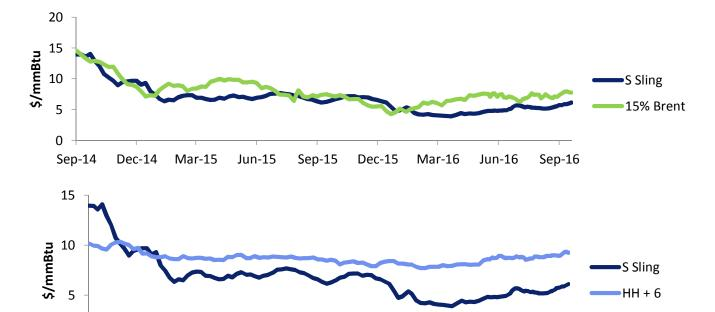


Singapore & North Asia Sling

Index Name	Singapore Sling	North Asia Sling				
Description	The Singapore Sling is a spot index based on Participants' assessment of a fair mid-price for LNG cargoes as defined below. On the water in the vicinity of Singapore which could go into any port Of cargo size between 135,000 m³ - 175,000 m³ Includes both lean and rich cargoes	The North Asia Sling is a spot index based on Participants' assessment of a fair mid-price for LNG cargoes as defined below. "Delivered ex-ship ("DES") to all ports in Japan, Korea, Taiwan and China "Of cargo size between 135,000 m³ - 175,000 m³ "Includes both lean and rich cargoes				
Assessment Periods	3rd, 4th, 5th and 6th half-calendar months from the day of determination					
Index Value Calculation	 The index is calculated for the first full calendar month of assessments as the arithmetic mean of its half month prices. The half month price is formed from the arithmetic mean of the set of assessments received for the half-calendar month period of the particular year, less the top and bottom 15% (rounded to the nearest whole) trimmed as outliers. 					
Determination Frequency	The determination of the index is twice weekly on every Monday and Thursday.					
Dissemination Time	By 8:00 PM Singapore time (GMT+8) on the relevant Singapore business day.					
Derivatives	Derivatives available Derivatives soon to be available					



Singapore Sling vs Oil & Piped Gas Markers

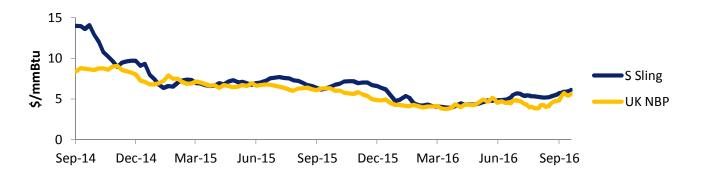


" Sling vs Oil

Oil and gas fundamentals and hence prices, have diverged

Sling vs Henry Hub

HH is a US pipeline gas benchmark, HH plus liquefaction plus freight to Asia is more expensive than the spot LNG price



Dec-15

Mar-16

" Sling vs NBP

NBP is a European pipeline gas benchmark, which is subject to supply factors including volume from Russia and U.S.



0

Dec-14

Mar-15

Jun-15

Sep-15



Thank you

Singapore Exchange

Beijing • Hong Kong • London • Mumbai • Tokyo

sgx.com

This presentation is being made available to certain authorised recipients for their general information only.

While SGX and its affiliates have taken reasonable care to ensure the accuracy and completeness of the information provided in this presentation, they will not be liable for any loss or damage of any kind (whether direct, indirect or consequential losses or other economic loss of any kind) suffered due to any omission, error, inaccuracy, incompleteness, or otherwise, any reliance on such information. Neither SGX nor any of its affiliates shall be liable for the content of information provided by or quoted from third parties. Examples provided are for illustrative purposes only. The information in this presentation is subject to change without notice.

Any recirculation, transmission or distribution of this presentation or any part thereof by any third party requires the prior written permission of SGX. SGX and its affiliates disclaim all responsibility and liability arising in connection with any unauthorised recirculation, transmission or distribution of this presentation or any part thereof.

© Singapore Exchange Limited