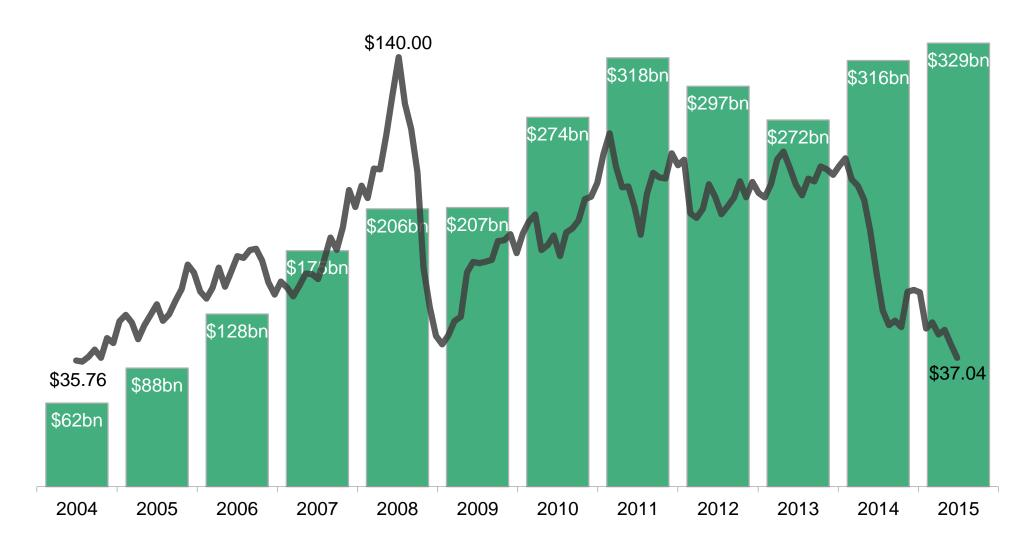


CLEAN ENERGY INVESTMENT ROSE WHILE OIL PLUMMETED GLOBAL CLEAN ENERGY INVESTMENT VS WTI CRUDE SPOT 2004 - 2015

Note: nominal dollars





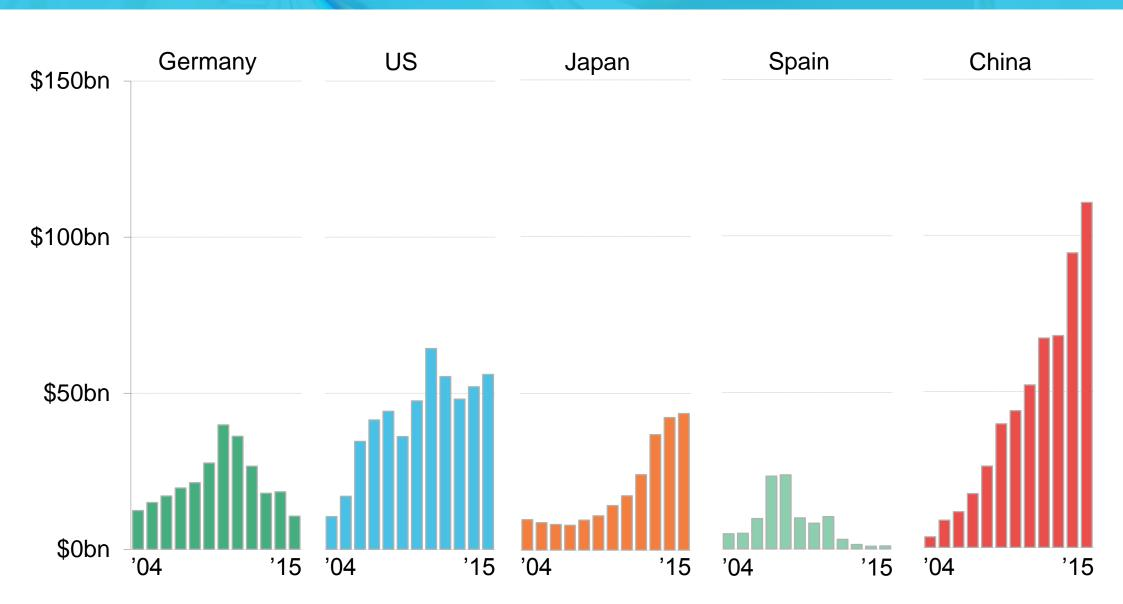
ASIA IS NOW THE LARGEST REGION FOR NEW INVESTMENT ANNUAL CLEAN ENERGY INVESTMENT, 2004 – 2015





CHINA IS THE FIRST SINGLE \$100BN CLEAN ENERGY MARKET ANNUAL CLEAN ENERGY INVESTMENT IN FIVE COUNTRIES, 2004 – 2015

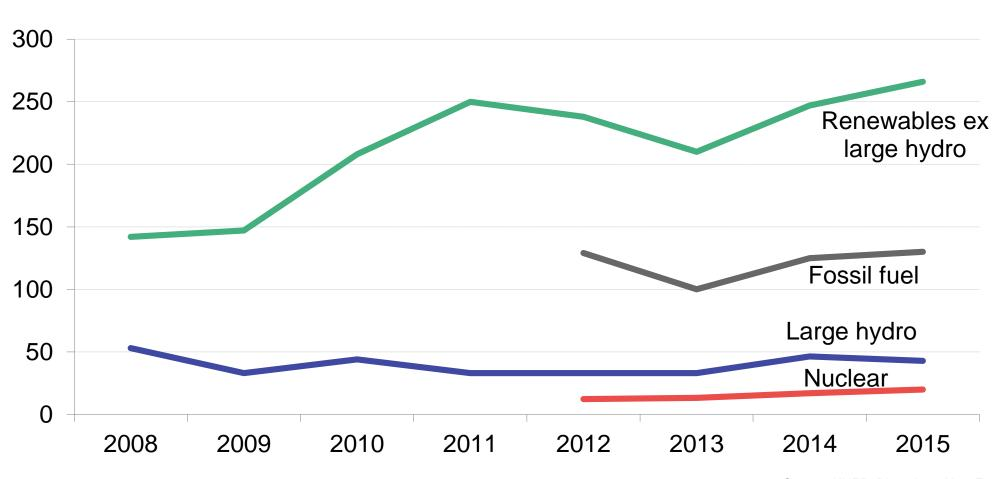




INVESTMENT IN POWER CAPACITY, 2008–15

Bloomberg NEW ENERGY FINANCE

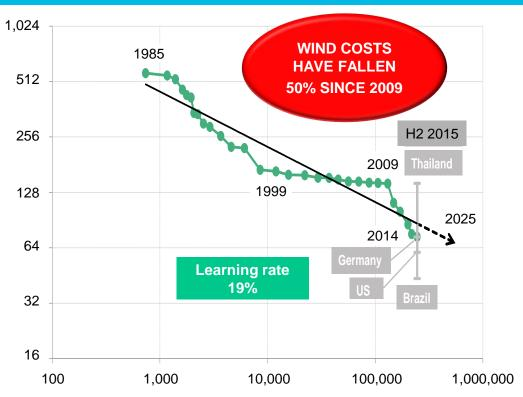
(\$BN)



WIND AND SOLAR EXPERIENCE CURVES

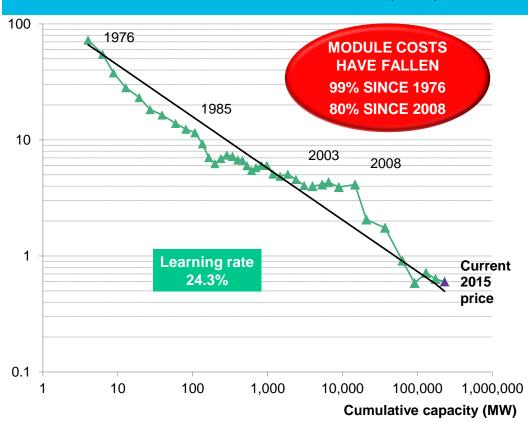


ONSHORE WIND LEVELISED COST (\$/MWh)



Note: Pricing data has been inflation corrected to 2014. We assume the debt ratio of 70%, cost of debt (bps to LIBOR) of 175, cost of equity of 8% Source: Bloomberg New Energy Finance

SOLAR PV MODULE COST (\$/W)



Note: Prices are in real (2015) USD. 'Current price' is \$0.61/W Source: Bloomberg New Energy Finance, Maycock

WORLD RECORD: 3-CENT WIND, SUB-4-CENT SOLAR (UNSUBSIDISED)







Location: Morocco

Bidder: Enel Green Power

Signed: January 2016

Price: US\$ 3.0 c/kWh

Location: Coahuila, Mexico

Bidder: Enel Green Power

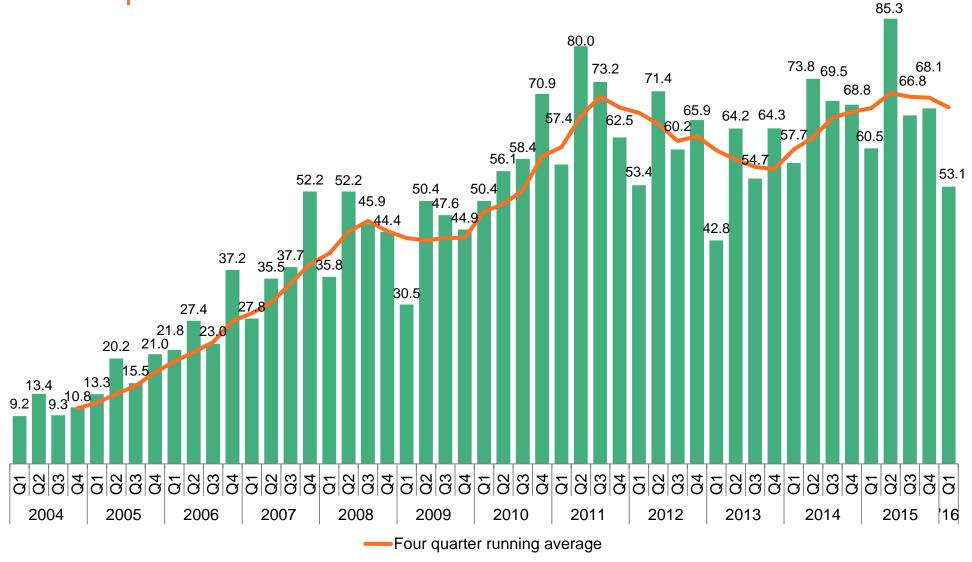
Signed: March 2016

Price: US\$ 3.6 c/kWh

NEW INVESTMENT IN CLEAN ENERGY Q1 2004-Q1 2016 (\$BN)



Q1 2016 experienced 12% decline relative to Q1 2015.

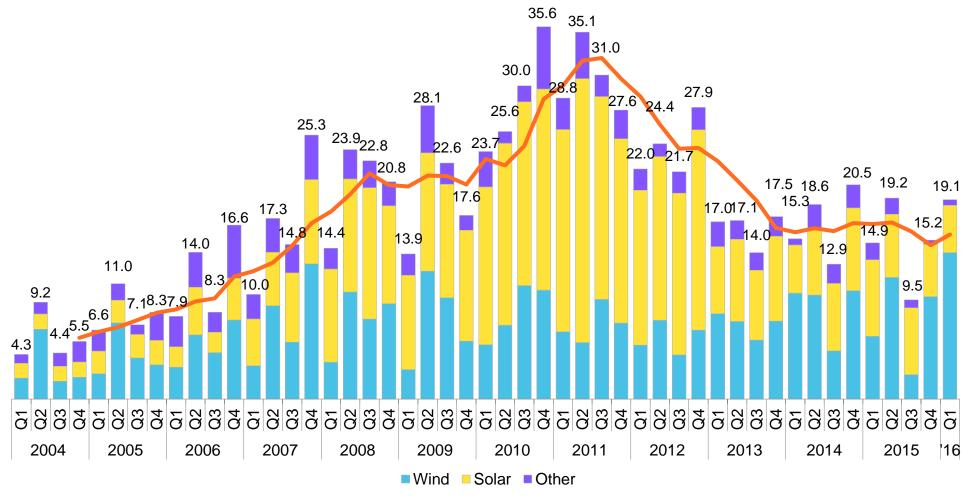


Note: Total values include estimates for undisclosed deals. Excludes corporate and government R&D, and spending for digital energy and energy storage projects (reported in annual statistics only).

EMEA NEW INVESTMENT IN CLEAN ENERGY BY SECTOR Q1 2004-Q1 2016 (\$BN)



EMEA was the only region showing growth in Q1 2016: +28% YoY

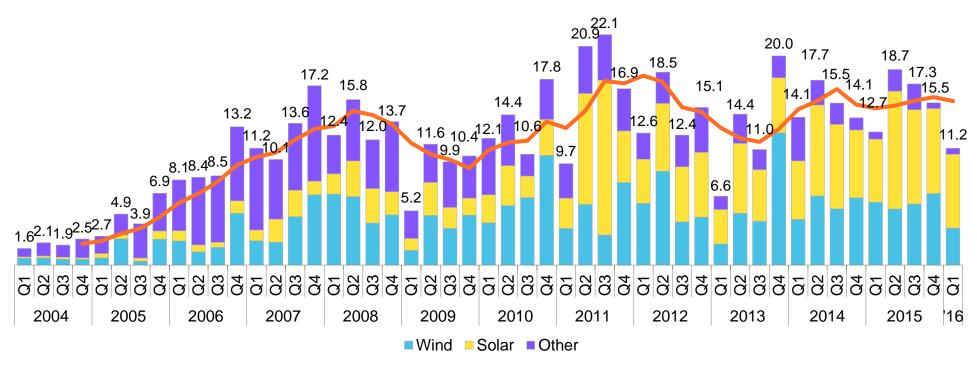


Note: Total values include estimates for undisclosed deals. Excludes corporate and government R&D, and spending for digital energy and energy storage projects (reported in annual statistics only).

AMER NEW INVESTMENT IN CLEAN ENERGY BY SECTOR Q1 2004-Q1 2016 (\$BN)



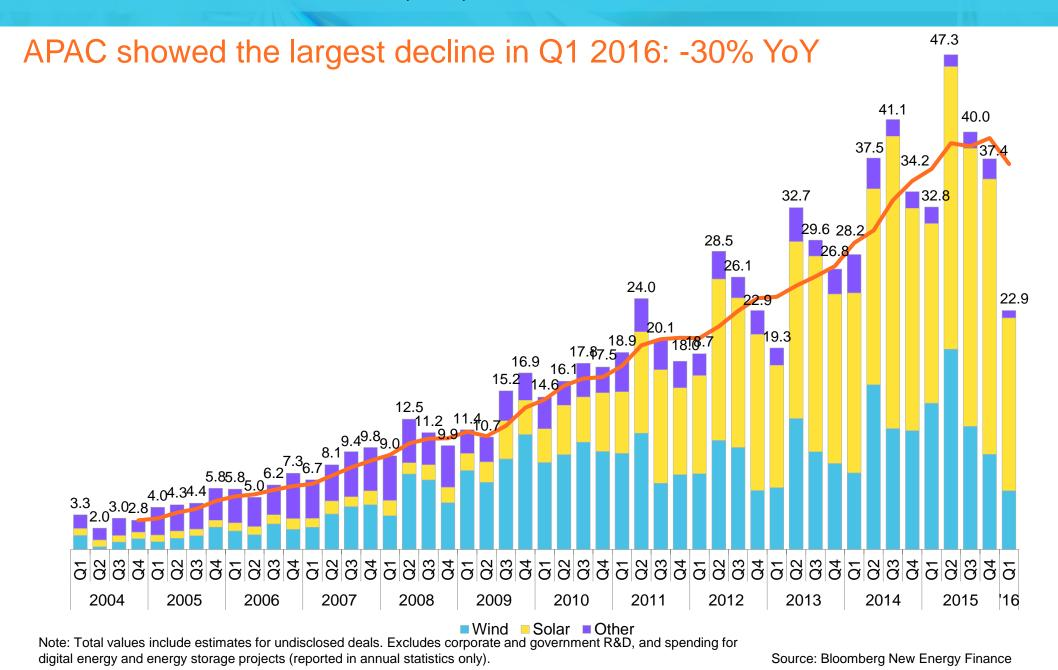
Americas declined in Q1 2016: -12% YoY



Note: Total values include estimates for undisclosed deals. Excludes corporate and government R&D, and spending for digital energy and energy storage projects (reported in annual statistics only).

APAC NEW INVESTMENT IN CLEAN ENERGY BY SECTOR Q1 2004-Q1 2016 (\$BN)





COPYRIGHT AND DISCLAIMER



This publication is the copyright of Bloomberg New Energy Finance. No portion of this document may be photocopied, reproduced, scanned into an electronic system or transmitted, forwarded or distributed in any way without prior consent of Bloomberg New Energy Finance.

The information contained in this publication is derived from carefully selected sources we believe are reasonable. We do not guarantee its accuracy or completeness and nothing in this document shall be construed to be a representation of such a guarantee. Any opinions expressed reflect the current judgment of the author of the relevant article or features, and does not necessarily reflect the opinion of Bloomberg New Energy Finance, Bloomberg Finance L.P., Bloomberg L.P. or any of their affiliates ("Bloomberg"). The opinions presented are subject to change without notice. Bloomberg accepts no responsibility for any liability arising from use of this document or its contents. Nothing herein shall constitute or be construed as an offering of financial instruments, or as investment advice or recommendations by Bloomberg of an investment strategy or whether or not to "buy," "sell" or "hold" an investment.

MARKETS

Renewable Energy
Energy Smart Technologies
Advanced Transport
Gas
Carbon and RECs

SERVICES

Americas Service Asia Pacific Service EMEA Service Applied Research Events and Workshops

Unique analysis, tools and data for decision-makers driving change in the energy system

sales.bnef@bloomberg.net

Ali Izadi aizadinajafa@bloomberg.net

